

PowerCool Series Thermoelectric Cooler Assembly

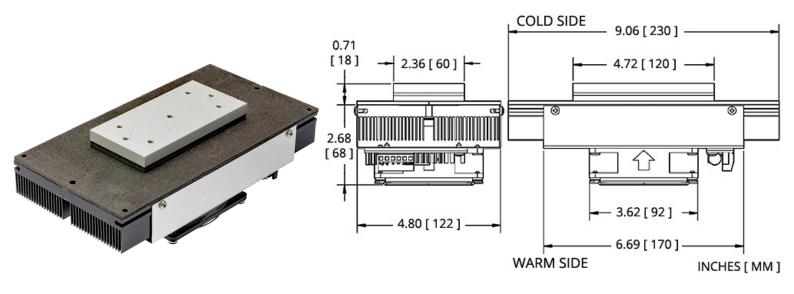
The DA-075-24-02 is a Direct-to-Air Thermoelectric Cooler Assembly that uses impingement flow to transfer heat. It offers dependable, compact performance by cooling objects via conduction. Heat is absorbed through a cold plate and dissipated thru a high density heat exchanger equipped with an air ducted shroud and brand name fan. It has a maximum Qc of 71 Watts when $\Delta T=0$ and a maximum ΔT of 42 °C at Qc = 0.

Features

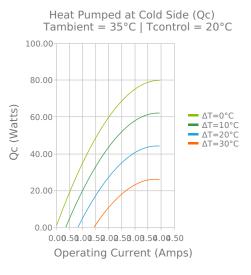
- Compact design
- Precise temperature control
- Reliable solid-state operation
- Low noise
- RoHS-compliant

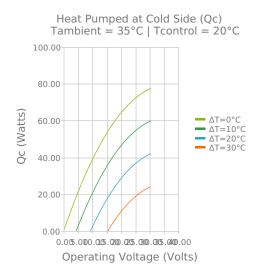
Applications

- Medical Diagnostic and Analytical Instrumentation
- Thermoelectric Coolers and Assemblies for Medical Applications
- Liquid Cooling Options for PET and SPECT Scanners
- Cooling for Centrifuges
- High-Performance Liquid Chromatography (HPLC)
- Heating and Cooling for Liquid Chromatography Systems



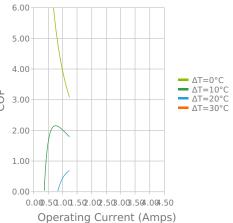
ELECTRICAL AND THERMAL PERFORMANCE



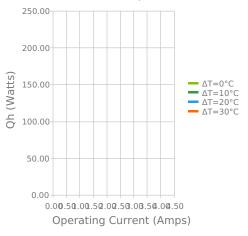




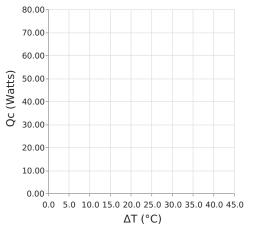




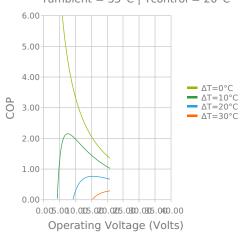
Total Heat Dissipated at Hot Side (Qh=Qc+Pin) Tambient = 35° C | Tcontrol = 20° C



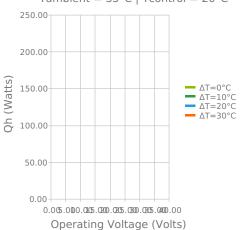
Heat Pumped at Cold Side (Qc) Voperating = 24.02 Volts | Ioperating = 2.67 Amps



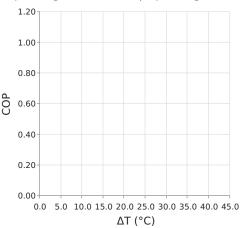
Coefficient of Performance (COP = Qc/Pin) Tambient = 35°C | Tcontrol = 20°C



Total Heat Dissipated at Hot Side (Qh=Qc+Pin) Tambient = 35°C | Tcontrol = 20°C



Coefficient of Performance (COP = Qc/Pin) Voperating = 24.02 Volts | Ioperating = 2.67 Amps





SPECIFICATIONS

Operating Temperature Range

Supply Voltage

Current Draw

Power Supply

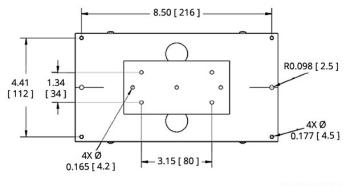
Performance Tolerance

Fan MTBF

Weight

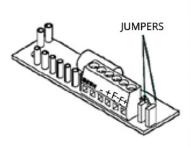
-10°C to 47°C
24.0 VDC nominal / 30.0 VDC maximum
3.7 A running / 4.6 A startup
89.0 Watts
10%
50,000 hours
1.70 kg

MOUNTING HOLE LOCATION



INCHES [MM]

WIRING SCHEMATIC



ELECTRICAL CONNECTIONS:

" + ": + TEM

" - ": - TEM

" F+ ": + FAN(S)

" F- ": - FAN(S)

To use single supply: Lift the jumpers and rotate 90° to short-out the pin pairs. Connect the unit to "+" & "-".

Warning: Single supply not applicable in heating mode or with PWM-regulation.

NOTES

¹For indoor use only

²Units are generally maintenance free, however occasionally it is recommended to clean the heat sinks and fans of debris. This is best done with compressed air.

Any information furnished by Laird and its agents, whether in specifications, data sheets, product catalogues or otherwise, is believed to be (but is not warranted as being) accurate and reliable, is provided for information only and does not form part of any contract with Laird. All specifications are subject to change without notice. Laird assumes no responsibility and disclaims all liability for losses or damages resulting from use of or reliance on this information. All Laird products are sold subject to the Laird Terms and Conditions of sale (including Laird's limited warranty) in effect from time to time, a copy of which will be furnished upon request.

© Copyright 2019-2021 Laird Thermal Systems, Inc. All rights reserved. Laird™, the Laird Ring Logo, and Laird Thermal Systems™ are trademarks or registered trademarks of Laird Limited or its subsidiaries.

Date: 06/08/2021