

3.5x2.8x0.7mm Power Top H Power LED

OSXX2835C1H-60mA

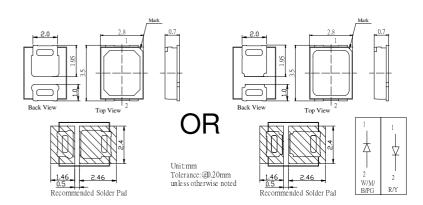
■Features

- · Highest luminous flux
- · Super energy efficiency
- · Long lifetime operation
- Superior UV Resistance
- W4/M5 Ra>80

■Applications

- Read lights (car, bus, aircraft)
- Portable (flashlight, bicycle)
- · Bollards / Security / Garden
- · Traffic signaling / Beacons
- In door / Out door Commercial lights
- · Automotive Ext

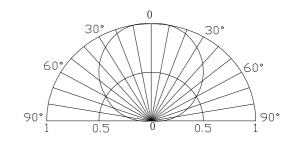
■Outline Dimension



■Absolute Maximum Rating

T4	Carrala a 1	Valu	TT 14		
Item	Symbol	W/M/P//B/PG	Y/O/R	Unit	
DC Forward Current	I_F	80	80	mA	
Pulse Forward Current*	I_{FP}	150	150	mA	
Reverse Voltage	V_R	5	5	V	
Power Dissipation	P _D	272	192	mW	
Operating Temperature	Topr	-30 ~ +	$^{\circ}\!\mathbb{C}$		
Storage Temperature	Tstg	-40~ +	$^{\circ}\!\mathbb{C}$		
Lead Soldering Temperature	Tsol	260°C/1	-		

Directivity



■ Electrical -Optical Characteristics

(Ta=25°C)

(Ta=25°C)

Part Number Color			$V_{F}(V)$		$I_R(\mu A)$	Φv(lm)*		CCT(K)\Wd(nm)*		2θ1/2(deg)				
		•		Min.	Тур.	Max.	Max.	Min.	Тур.	Max.	Min.	Тур.	Max.	Тур.
			I _F =60mA		V _R =5V	I _F =60mA								
OSW52835C1H-60mA	Cool White	W		2.8	3.0	3.4	10	16	18	-	CCT:9	9000~14	4000K	120
OSW42835C1H-60mA	White	W		2.8	3.0	3.4	10	20	22	-	CCT:	4500~7	'000K	120
OSM52835C1H-60mA	Warm White	M		2.8	3.0	3.4	10	18	20	-	CCT:	2800~4	500K	120
OSK82835C1H-60mA	Purplish Pink	K		2.8	3.0	3.4	10	15	18	-		3000~3 =0.37,Y	500K Y=0.28)	120
OSB42835C1H-60mA	Blue	В		2.8	3.0	3.4	10	2	4	-	455	460	470	120
OSG52835C1H-60mA	Pure Green	PG		2.8	3.0	3.4	10	10	15	-	520	525	530	120
OSY52835C1H-60mA	Yellow	Y		1.8	2.0	2.4	10	4	6	-	585	590	595	120
OSO52835C1H-60mA	Orange	О		1.8	2.0	2.4	10	4	6	-	600	605	610	120
OSR52835C1H-60mA	Red	R		1.8	2.0	2.4	10	4	6	-	620	625	630	120

^{*1} Tolerance of measurements of chromaticity coordinate is $\pm 10\%$

LED & Application Technologies









^{*}Pulse width Max.10ms Duty ratio max 1/10

^{*2} Tolerance of measurements of dominant wavelength is ±1nm

^{*3} Tolerance of measurements of luminous flux is $\pm 15\%$

^{*4} Tolerance of measurements of forward voltage is±0.1V

^{*5.} Don't drive at rated current more than 5s without heat sink for Power Top H emitter series.



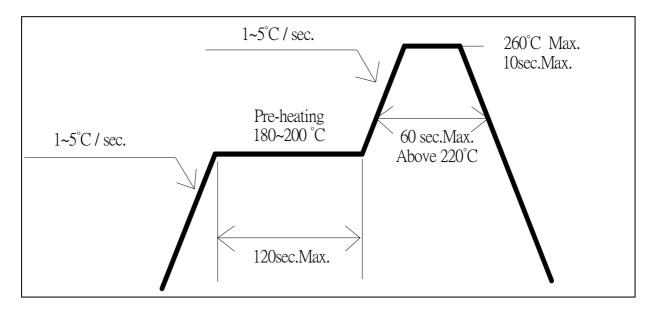
3.5x2.8x0.7mm Power Top H Power LED

OSXX2835C1H-60mA

■ Soldering Conditions

	Reflow Soldering	Hand Soldering				
Pre-Heat	180 ~ 200°C					
Pre-Heat Time	120 sec. Max.					
Peak temperature	260°C Max.	Temperature	350°C Max.			
Dipping Time	10 sec. Max.	Soldering time	3 sec. Max.			
Condition	Refer to Temperature-profile		(one time only)			

• Reflow Soldering Condition(Lead-free Solder)



- *Recommended soldering conditions vary according to the type of LED
- *Although the recommended soldering conditions are specified in the above table, reflow, or hand soldering at the lowest possible temperature is desirable for the LEDs.
- *A rapid-rate process is not recommended for cooling the LEDs down from the peak temperature.
- •All SMD LED products are pb-free soldering available.
- Occasionally there is a brightness decrease caused by the influence of heat or ambient atmosphere during air reflow. It is recommended that the User use the nitrogen reflow method.
- Repairing should not be done after the LEDs have been soldered. When repairing is unavoidable a double-head soldering iron should be used. It should be confirmed beforehand whether the characteristics of the LEDs will or will not be damaged by repairing.
- Reflow soldering should not be done more than two times.
- When soldering, do not put stress on the LEDs during heating.
- After soldering, do not warp the circuit board.









LED & Application Technologies



3.5x2.8x0.7mm Power Top H Power LED

OSXX2835C1H-60mA

Precautions in Use for Surface Mount Diode

■ Storage

· Storage Conditions

Before opening the package:

The LEDs should be kept at 30°C or less and 60%RH or less. The LEDs should be used within a year. When storing the LEDs, moisture proof packaging with absorbent material (silica gel) is recommended.

· After opening the package:

Soldering should be done right after opening the package (within 24hrs).

Keeping of a fraction, sealing and Temperature: 5~30℃ Humidity: Less than 30%.

If the package has been opened more than 24 Hours, components should be dried for 12 hrs, at $60\pm5^{\circ}$ C.

- · Optosupply LED electrode sections are comprised of a silver plated copper alloy. The silver surface may be affected by environments which contain corrosive gases and so on. Please avoid conditions which may cause the LED to corrode, tarnish or discolor. This corrosion or discoloration may cause difficulty during soldering operations. It is recommended that the User use the LEDs as soon as possible.
- · Please avoid rapid transitions in ambient temperature, especially in high humidity environments where condensation can occur.







