

OSTB0805C1E-A-0.8T

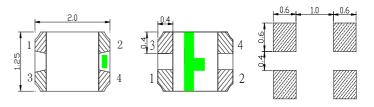
■Features

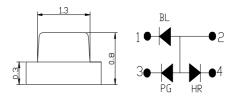
- Full-Color
- Super high brightness of surface mount LED
- Water Clear Flat Mold
- Compact package outline (LxWxT) of 2.0mm x 1.25mm x 0.8mm
- Compatible to IR reflow soldering.

■Applications

- Backlighting (switches, keys, etc.)
- Marker lights (e.g. steps, exit ways, etc.)

■Outline Dimension





Notes:

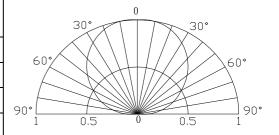
- 1. All dimensions are in millimeters;

■Absolute Maximum Rating

(Ta=25°C)

Item	Symbo	Value		Unit		
Item	1	R	G/B	Oilit		
DC Forward Current	I_F	20	20	mA		
Pulse Forward Current*	I_{FP}	100	100	mA		
Reverse Voltage	V_R	5	5	V		
Power Dissipation	P_D	78	108	mW		
Operating Temperature	Topr	-40 ~	-40 ~ +85			
Storage Temperature	Tstg	-40~	$^{\circ}\!\mathbb{C}$			
Lead Soldering Temperature	Tsol	260°C	=			

■Directivity



■Electrical -Optical Characteristics

(Ta=25°C)

			$V_{F}(V)$		$I_R(\mu A)$	Iv(mcd)		λD(nm)			2θ1/2(deg)			
Part Number Color		Min.	Тур.	Max.	Max.	Min.	Тур.	Max.	Min.	Тур.	Max.	Тур.		
				I _F =20mA		V _R =5V	I _F =20mA							
	Blue	В		2.8	3.0	3.6	10	100	150		460	465	475	120
OSTB0805C1E-A-0.8T	Pure Green	G		2.8	3.0	3.6	10	300	450	-	520	525	530	120
	Red	R		1.8	2.0	2.6	10	80	150	-	617	625	630	120

^{*1} Tolerance of measurements of dominant wavelength is ± 1 nm

LED & Application Technologies









^{*}Pulse width Max 0.1ms, Duty ratio max 1/10

^{*2} Tolerance of measurements of luminous intensity is $\pm 15\%$

^{*3} Tolerance of measurements of forward voltage is ± 0.1 V



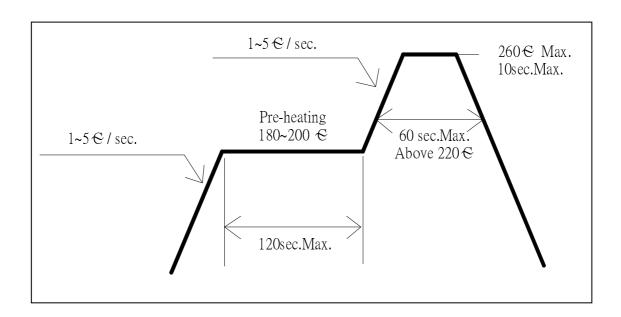
2.0 x 1.25 x 0.8mm Red & Pure Green & Blue Chip LED

OSTB0805C1E-A-0.8T

■ Soldering Conditions

	Reflow Soldering	Hand Soldering			
Pre-Heat	180 ~ 200°C				
Pre-Heat Time	120 sec. Max.		350°C Max.		
Peak temperature	260°C Max.	Temperature	3 sec. Max.		
Dipping Time	10 sec. Max.	Soldering time	(one time only)		
Condition	Refer to Temperature-profile		(one time only)		

• Reflow Soldering Condition(Lead-free Solder)



- *Recommended soldering conditions vary according to the type of LED
- *Although the recommended soldering conditions are specified in the above table, reflow, or hand soldering at the lowest possible temperature is desirable for the LEDs.
- *A rapid-rate process is not recommended for cooling the LEDs down from the peak temperature.
- •All SMD LED products are pb-free soldering available.
- Occasionally there is a brightness decrease caused by the influence of heat or ambient atmosphere during air reflow. It is recommended that the User use the nitrogen reflow method.
- Repairing should not be done after the LEDs have been soldered. When repairing is unavoidable a double-head soldering iron should be used. It should be confirmed beforehand whether the characteristics of the LEDs will or will not be damaged by repairing.
- Reflow soldering should not be done more than two times.
- When soldering, do not put stress on the LEDs during heating.
- After soldering, do not warp the circuit board.











2.0 x 1.25 x 0.8mm Red & Pure Green & Blue Chip LED

OSTB0805C1E-A-0.8T

■ Cautions:

- 1. After open the package, the LED's floor life is 4 Weeks under 30℃ or less and 60%RH or less(MSL:2a).
- 2. Heat generation must be taken into design consideration when using the LED.
- 3. Power must be applied resistors for protection, over current would be caused the optic damage to the devices and wavelength shift.
- 4. Manual tip solder may cause the damage to Chip devices, so advised that heat of iron should be lower than 15W with temperature control under 5 seconds at 230-260 deg. C. (The device would be got damage in re working process, recommended under 5 seconds at 230-260 deg. C)
- 5. All equipment and machinery must be properly grounded. It is recommended to use a wristband or anti-electrostatic glove when handing the LED.
- 6. Use IPA as a solvent for cleaning the LED. The other solvent may dissolve the LED package and the epoxy, Ultrasonic cleaning should not be done.
- 7. Damaged LED will show unusual characteristics such as leak current remarkably increase, turn-on voltage becomes lower and the LED get unlight at low current.

LED & Application Technologies







